
VIZIO | Quick Setup Guide



Please read the full User Manual at support.vizio.com/s/user-manuals before operating your VIZIO product and keep it for future reference. Purchase subject to full VIZIO Terms and Conditions, including **Binding Arbitration Agreement**, which may be viewed at vizio.com/en/terms/terms-of-service. **By using this device, you accept those Terms and Conditions**.

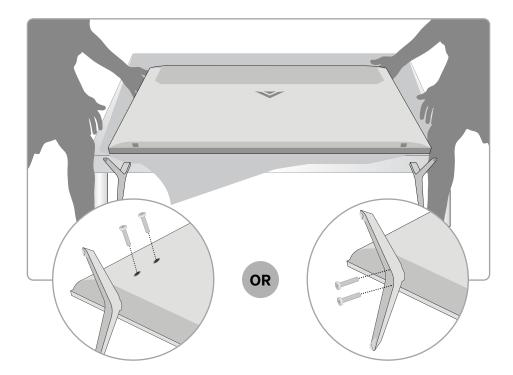
What's Inside the Box Smart TV | Power Cable | Voice Remote with Batteries | TV Feet with Screws (4)



3

Push

Place TV on a padded, flat surface that is larger than the TV, before installing feet^{*} or wallmount (not included). When the stand legs are properly connected, the legs will not shift or move.



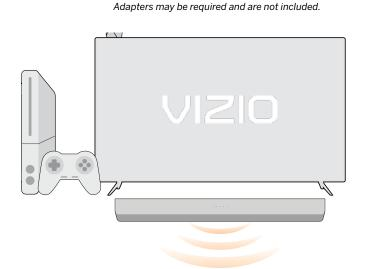
*Stand type may vary depending on model.

Insert two AAA batteries into the remote control. Aim directly at the TV and press the power button.

Lift



Plug the TV power cord into a wall outlet. Connect your other devices to the TV, such as game console (not included). HDMI cable is recommended.





Highest Quality Connection: Connect your devices with HDMI for the best possible picture and sound.

HDMI

Dedicated Sound Bar Connection: Connect a sound bar to the HDMI1 (eARC) port on the TV (marked in green).



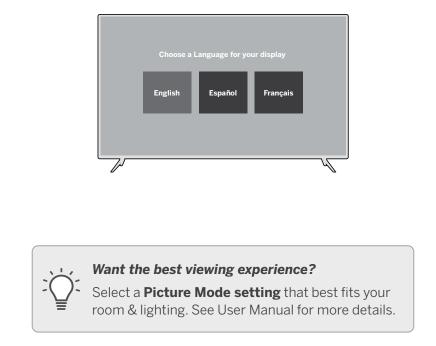
HDMI 1 (eARC)

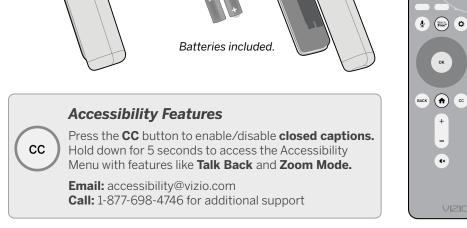
Integrated Sound Bar Control:

When connected to select VIZIO sound bars using HDMI, audio settings may be adjusted easily via an onscreen menu.



Follow the easy on-screen instructions to complete your setup and enjoy!





This unit is equipped with Automated Content Recognition ("ACR") Technology which (when enabled) is able to detect commercially available content displayed on a VIZIO TV or device ("Viewing Data"). Declining Viewing Data collection will not affect the functionality of your device. To learn more, please review VIZIO's Privacy Policy at www.vizio.com/privacy. ¹ Source: The NPD Group, Inc., U.S. Weekly Retail Tracking Service, Based on Units, Dec. 24, 2017 – Feb. 15, 2020 Combined.

(ப

Complete your home theater experience with a sound bar from **VIZIO, America's #1 Sound Bar Company**¹.

Scan here to shop our V-Series[™] Sound Bars.



More questions?

Get customer support help and view the User Manual here:

