VIZIO │ Quick Setup Guide

Scan for an Easy Setup.

vizio.com/qr/k/MQX-series



Important!

Do not touch screen.





Please read the full User Manual at support.vizio.com/s/user-manuals before operating your VIZIO product and keep it for future reference. Purchase subject to full VIZIO Terms and Conditions, including Binding Arbitration Agreement, which may be viewed at vizio.com/en/terms-of-service. By using this device, you accept those Terms and Conditions.

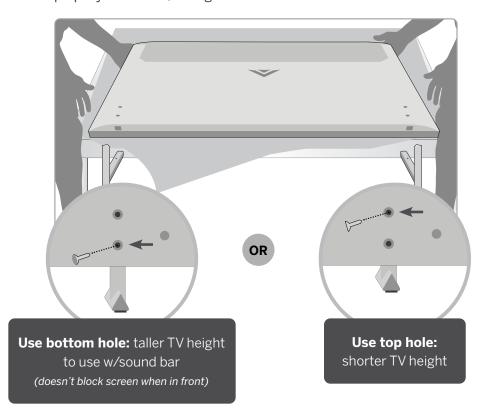
What's Inside the Box

Smart TV | Power Cable | Voice Remote with Batteries | TV Feet with Screws (2)



Stand Setup

Place TV on a padded, flat surface that is larger than the TV, before installing feet* or wallmount (not included). When the stand legs are properly connected, the legs will not shift or move.



*Stand type may vary depending on model.

Connect

Plug the TV power cord into a wall outlet. Connect your other devices to the TV, such as game console (not included). HDMI cable is recommended. Adapters may be required and are not included.





Why HDMI?

Highest Quality Connection:

Connect your devices with HDMI for the best possible picture and sound.



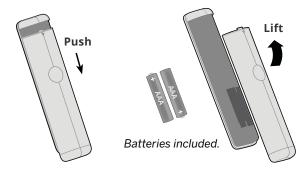
Dedicated Sound Bar Connection: Connect a sound bar to the HDMI 1 (eARC) port on the TV (marked in green).



Integrated Sound Bar Control:

When connected to select VIZIO sound bars using HDMI, audio settings may be adjusted easily via an onscreen menu.






Accessibility Features

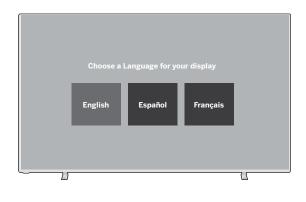
CC

Press the CC button to enable/disable closed captions. Hold down for 5 seconds to access the Accessibility Menu with features like Talk Back and Zoom Mode.

Email: accessibility@vizio.com Call: 1-877-698-4746 for additional support









Want the best viewing experience?

Select a **Picture Mode setting** that best fits your room & lighting. See User Manual for more details.

This unit is equipped with Automated Content Recognition ("ACR") Technology which (when enabled) is able to use video data to recognize what is playing on the TV and send information back to VIZIO about what is showing ("Viewing Data"). Declining Viewing Data collection will not change the functionality of your device. To learn more, please see VIZIO's Privacy Policy at www.vizio.com/privacy. Source: The NPD Group, Inc., U.S. Weekly Retail Tracking Service, Based on Units, Jan. 1, 2017 - Nov. 7, 2020 Combined.

Complete your home theater experience with a sound bar from VIZIO, America's #1 Sound Bar Brand¹.



More questions?

Get customer support help and view the User Manual here: support.vizio.com